

PT Sri Rejeki lsman Tbk

MANAGEMENT PRESENTATION FINANCIAL STATEMENTS 31 MARCH 2017



TABLE OF CONTENTS

- Company Overview
- Business Overview
- Strategy in 2017
- Performance 1Q 2017
- Projection for FY 2017



5

6

COMPANY OVERVIEW

- A Leader in Southeast Asia's Textile Industry
- Vertically Textile and Garment Company
- Strategic Locations
- Milestones
- Board of Commisioners and Directors
- Company Structure



A LEADER in SOUTHEAST ASIA's TEXTILE INDUSTRY

PT Sri Rejeki Isman Tbk ("Sritex") is one of the largest vertically integrated textile companies in SE Asia, with operations across Spinning, Weaving, Finishing and Garment Manufacturing, located in Central Java, Indonesia.

COMPANY OVERVIEW

- One of the largest vertically-integrated textile garment companies in SE Asia.
- Established by the Lukminto family with history dating back to 1966; headquarter in Sukoharjo, Central Java, Indonesia.
- Product portfolio comprises yarn, greige, fabric, as well as military and corporate uniform and fashion clothing.
- Strong and diversified customer base with presence in over 50 countries.
- Strong reputation with numerous awards and accreditations; ISO 9001 & ISO





VERTICALLY TEXTILE & GARMENT COMPANY

5



Four main production processes of Sritex:

Spinning, Weaving, Fabric Finishing and Garment are vital to the integration of the Company's Business.



STRATEGIC LOCATIONS



Sritex 1: Area~42ha

Unique competitive advantage through offering its customers integrated solutions supported by economic of scale, consistent high quality, shorter lead times, enhanced operational and cost efficiency, leading to competitive pricing policies.

Production facilities situated in a region with heavy focus on textiles and close proximity to low-cost and skilled workforce. And 2 hours to international port.



MILESTONES

2015

PT Sri Rejeki

Isman Tbk

officially

listed its

• Award from the

Museum with the

Indonesian World Records

category of "Pioneer and

Present

April 21, 2017.

President of the Republic Indonesia

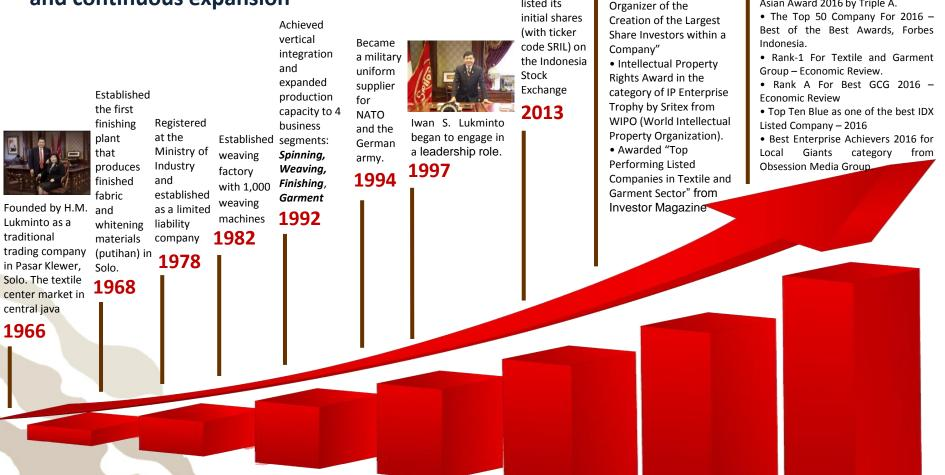
inaugurated the Expansion New

Factory of PT. Sri Rejeki Isman Tbk on

Best Liability Management – Asset

Asian Award 2016 by Triple A.

"Our company is growing rapidly from year to year with a strong Fundamental and continuous expansion"



BOARD OF COMMISIONERS AND DIRECTORS





BOARD OF COMMISIONERS

3

1 Hj. Susyana President Commissioner Prof. Dr. Ir. Sudjarwadi, M.Eng, Ph.D Independent Commissioner

Megawati 2 Commissioner



BOARD OF DIRECTORS lwan Setiawan 6 Dr. M. Nasir Tamara 8 Tamimi

lwan Kurniawan Lukminto Vice President Director

Lukminto

President Director

Independent Director

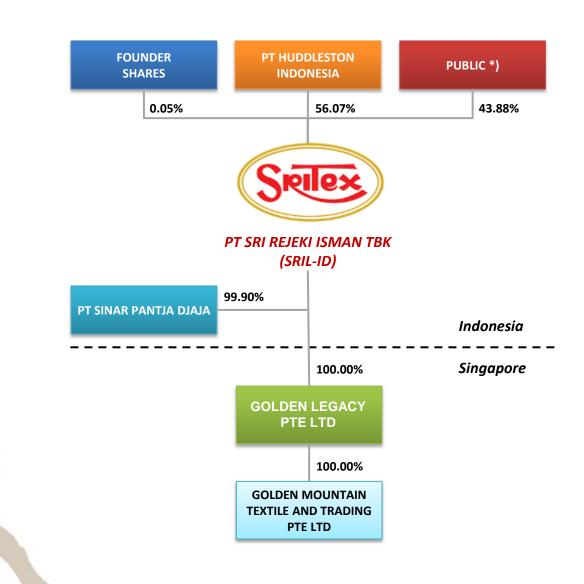
Allan Moran 7 Severino **Director of Finance** Eddy Prasetyo Salim **Director of Operations**

Arief Halim 9 Director of Marketing

Karunakaran 10 Ramamoorthy Director of Productions



COMPANY STRUCTURE





BUSINESS OVERVIEW



CUSTOMERS

"Sritex has a broad and diversified network of customers both domestic and international level"






FABRIC

Sritex high-quality fabric is both extremely comfortable and classy. It is a reputable brand within a competitive fashion industry.





FASHION

Sritex's flexibility allows penetration into the international fashion market with many leading international players as its clients







CORPORATE UNIFORM & WORKWEAR

Sritex also manufactures uniforms for Indonesian companies, work-wear international companies and also uniforms for government agencies.





MILITARY UNIFORMS

Sritex is a leading partner in supplying military uniforms to more than 30 countries which since 1993 has become supplier for German military uniform with high specification.







COMPETITORS

"Relative to its domestic competitor. Sritex is the market leader with Q1 2017 US\$ 180.2 Million"

Sritex is in a fairly competitive position within the textile industry in Indonesia. According to the Indonesian Textile Association ("API"), the textile industry in Indonesia is still fragmented with 2,930 textile companies in 2014. According to the Ministry of Industry Indonesia, about 2,600 textile companies are still using machines older than 20 years, companies using newer machines are considered to have a greater competitive advantage and Sritex is one of the few companies that does.

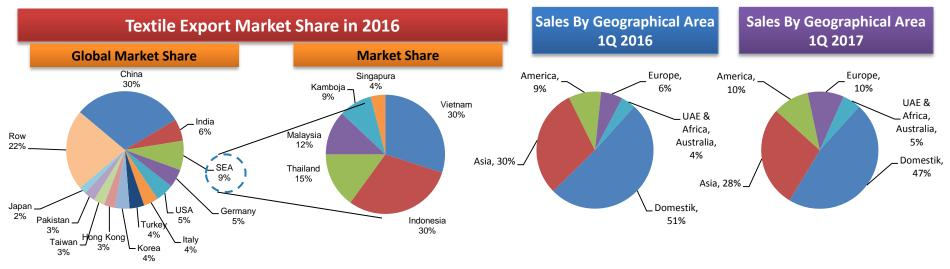
COMPETITOR	PRODUCT	COUNTRY	SALES 1Q 2017 Million USD	COMPETITOR	PRODUCT	COUNTRY	SALES FY 2016 Million USD
PT. Ever Shine Tex Tok PT. Ever Shine Tex Tok (ESTI)	Yarn, Greige, and Fabric	Indonesia	18,9	Vardhman Textiles Ltd	Fabric	India	866
				Shenzhou Int. Group	Knitwear	China	2.189
PT. Pan Brothers Tbk (PBRX)	Garment	Indonesia	100,2		Yarn	China	1.979
				Makalot Industrial Co Ltd	Garment	Taiwan	734
					Garment	India	841
				Eclat Textile Co. Ltd	Knitwear	Taiwan	740

Competitor Military Uniform (Domestic) : PT. APAC Inti Corpora (Bawen-SMG), PT. Mulia Knitting (Kalideres-JKT), PT. Daya Mekar Teksindo (Batu Jajar-West Java), PT. Yuntex (Bandung-West Java), and PT. Bhinneka Karya Manunggal (Karawang). Competitor Military Uniform (International) : Iturri (Spain), Fecca (Spain), Saintex (Belgium), Cooneen Watts & Stone (UK), Vaife (Holland), Kwintet Sverige (Holland), Oskar Pederson (Norway), and Sari Leo Mihob (France).



TEXTILE INDUSTRY OVERVIEW

"With the rising labor cost in China and labor issues in Bangladesh, Indonesia now becoming more favorable place for investment"



Regional Minimum Wage Comparisons Between Countries in 2017

2017 minimum monthly wages of comparison countries			Source : Trading Economics		
COUNTRY		DAILY MIN WAGE (US\$)	MONTHLY MIN WAGE (US\$)		
	Malaysia	6,92 - 7,52	207,49 – 230,33		
	Thailand	8,50	259,52		
-	China	4.84 – 10,61	101 – 333,ô		
	Indonesia	2.87 – 7,74	86.14 – 232,19		
-	Sukoharjo	-	113,33		
*	Vietnam	4,52 - 5,10	136,51 – 153,11		
C	Pakistan	3.15 – 3,79	94,64 – 113,56		
	Bangladesh	2.19	68		
	Cambodia	4.67	140,00		

(a) 2017 minimum wage of Rp. 1,513,000 converted at IDR/USD = 13,351





5

STRATEGY IN 2017

• Normalization for the New Production Capacity

• Production and Operational Efficiency

• Inovation for Value Added Product Development

• Development and Enhancement for Human Resources

• Strengthening the Capital Structure and Liquidity



PERFORMANCE 1Q 2017



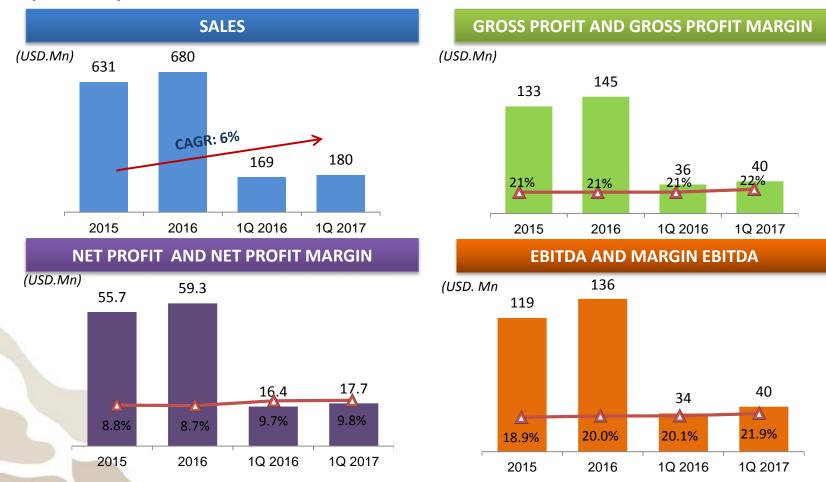
17



FINANCIAL SUMMARY

18

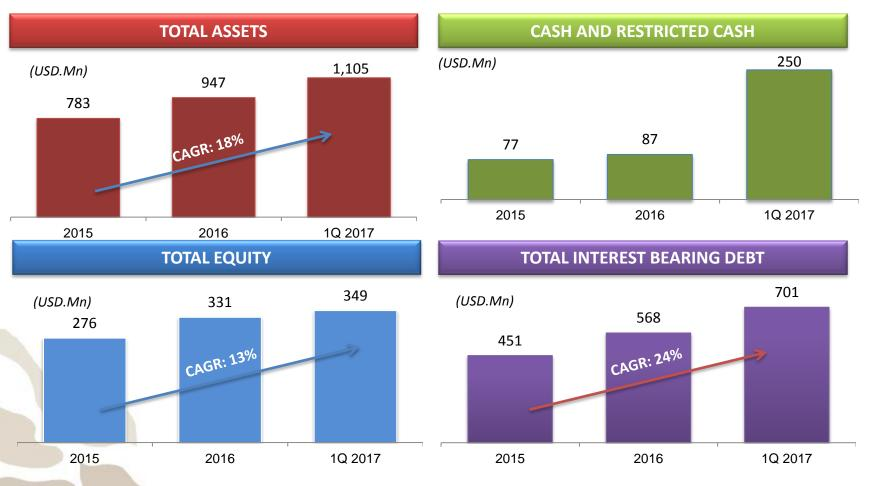
The increase in domestic and international sales had a positive impact on the company's fast-growing profitability with a CAGR of 6%





BALANCE SHEET

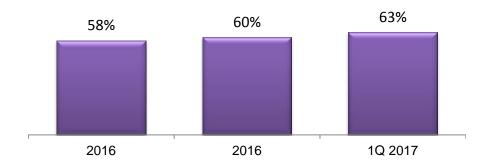
"The composition of the Company's balance sheet is getting stronger every year and this is expected to continue in the future".



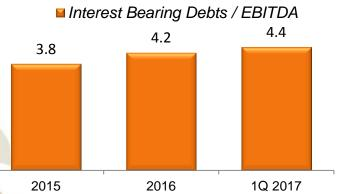


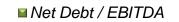
CAPITAL STRUCTURE

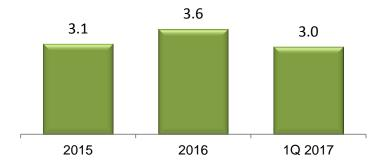
TOTAL INTEREST BEARING DEBT / TOTAL ASSETS

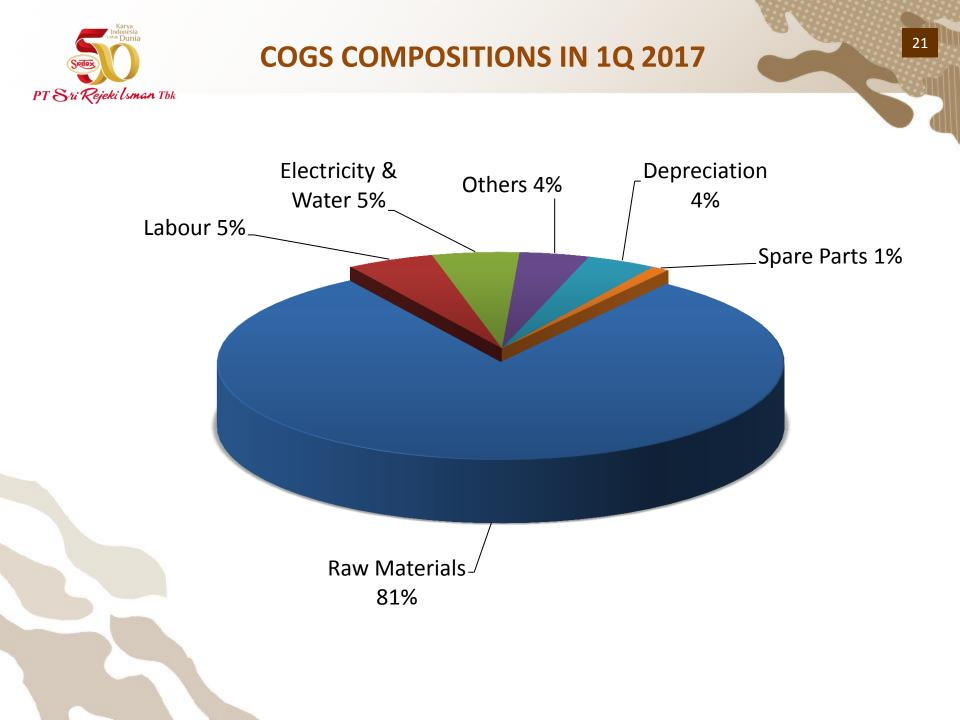


LEVERAGE MULTIPLES



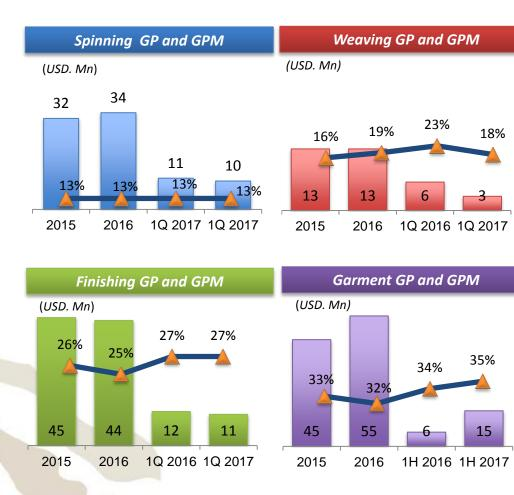


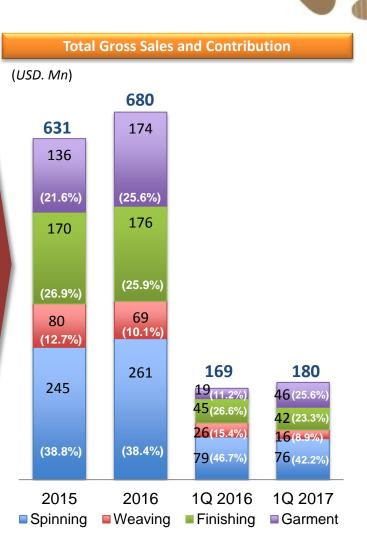






SALES SEGMENTATION







(Million USD)

DESCRIPTION	FY 15 A	FY 16 A	FY17E
GROSS SALES	631,3	680	734 - 762
EBITDA	119	136	150 - 156
NET INCOME	55,7	59,3	65 - 68









INAUGURATION OF FACTORY EXPANSION

BY Ir. H. JOKO WIDODO PRESIDENT OF REPUBLIC INDONESIA

SUKOHARJO, 21 APRIL 2017













Video : www.sritex.co.id/video-gallery





Best Liability Management Asset Asian Award 2016 by Triple A.



The Top 50 Company 2016 Best of the Best Awards Forbes Indonesia.



Best GCG 2016 Economic Review



Textile and Garment Group Economic Review.



40 Best Emiten Analyst Choice AAEI – CSA Institute.



Best Enterprise Achievers 2016 Local Giants category Obsession Media Group



Top Ten Blue IDX Listed Company – 2016



The Best Issuer Miscellaneous Industry Bisnis Indonesia - 2016





RECOGNITION & AWARDS





DISCLAIMER

THIS PRESENTATION IS BEING PRESENTED TO YOU SOLELY FOR YOUR INFORMATION AND MAY NOT BE REPRODUCED, REDISTRIBUTED OR PASSED ON, DIRECTLY OR INDIRECTLY, TO ANY OTHER PERSON OR PUBLISHED, IN WHOLE OR IN PART, FOR ANY PURPOSE.

This presentation has been prepared by PT Sri Rejeki Isman Tbk (the "Company") solely for use at its presentation to prospective investors .This presentation may contain forward looking statements that involve risk and uncertainties. Actual future actions may differ materially from those expressed in forward looking statements as a result of a number of risk, uncertainties and assumptions. You are cautioned not to place under reliance on these forward-looking statement, which are based on current view of management on future events.

The information contained in this presentation (the "Information") has been provided by the Company based on its data or with respect to market data, industry data and other industry statistics, derived from public or third-party sources and has not been independently verified. No representation or warranty express or implied is made as to, and no reliance should be placed on, the fairness, accuracy, completeness or correctness of the Information or opinions contained herein and nothing in this presentation is, or shall be relied upon as, a promise or representation by Company for the offering. It is not the intention to provide, and you may not rely on this presentation and providen a complete or comprehensive analysis of the Company's financial or trading position or prospects. The Information and opinions in these materials are provided as at the date of this presentation and are subject to change without notice. None of the Company or any of their respective affiliates, advisers or representatives shall have any liability whatsoever (in negligence or otherwise) for any loss howsoever arising from any use of this presentation or its contents or otherwise arising in connection with the presentation.

This presentation contains financial information regarding the businesses and assets of the Company and its consolidated subsidiaries. Such financial information may not have been audited, reviewed or verified by any independent accounting firm. The inclusion of such financial information in this document or any related presentation should not be regarded as a representation or warranty by the Company, any of its affiliates, advisers or representatives or any other person as to the accuracy or completeness of such information's portrayal of the financial condition or results of operations of the Company and should not be relied upon when making an investment decision.

This presentation does not constitute an offer or invitation to subscribe for or purchase any securities and nothing contained herein shall form the basis of any contract or commitment whatsoever. The information in this presentation is an overview and does not contain all information necessary to an investment decision. It does not take into account the investment objectives, financial situation or particular needs of any particular investor. Any decision to purchase securities in the context of a proposed offering, if any, should be made on the basis of information contained in the offering memorandum published in relation to such an offering. The Company makes no recommendation to investors regarding the suitability of an investment in the securities, and the recipient of this presentation must make its own assessment and/or seek independent advice on financial, tax, legal and other matters, including the merits and risks involved in making an investment in a proposed offering, if any.

The distribution of this document in other jurisdictions may be restricted by law and persons into whose possession this presentation comes should inform themselves about, and observe, any such restriction. Any failure to comply with these restrictions may constitute a violation of the laws of any such other jurisdiction.

The information contained herein is preliminary, limited in nature and subject to completion and amendment. All opinions and estimates included in this presentation speak as of the date of this presentation (or earlier, if so indicated in this presentation) and are subject to change without notice. Neither the Company nor any of its affiliates, advisers or representatives make any undertaking to update any such information subsequent to the date hereof.

This document contains certain "forward-looking statements." All such forward-looking statements are subject to certain risks and uncertainties that could cause actual results to differ materially from those contemplated by the relevant forward-looking statement. Such forward-looking statements are made based on management's current expectations or beliefs as well as assumptions made by, and information currently available to, management. Caution should be taken with respect to such statements and you should not place undue reliance on any such forward-looking statements.



THANK YOU





CLOTHING THE WORLD

Integrated Vertical Textiles – Garments Plant

an ISO 9001 & ISO 14001 Certified Company

JL. KH. Samanhudi 88 Jetis, Sukoharjo 57511, Solo, Central Java, Indonesia (62-271) 593 188 | (62-271) 593 488 (fax)



PT SRI REJEKI ISMAN Tbk

JL. KH. Samanhudi 88 Jetis Sukoharjo 57511, Solo Central Java – INDONESIA Tel : +62-271 593188 Fax : +62-271 593488 THE ENERGY BUILDING LT. 20 SCBD Lot 11A JI. Jenderal Sudirman Kav 52-53 Jakarta Selatan 12190 – INDONESIA Tel : +62-21 2995 1619 Fax : +62-21 2995 1621